Ventilated facade system

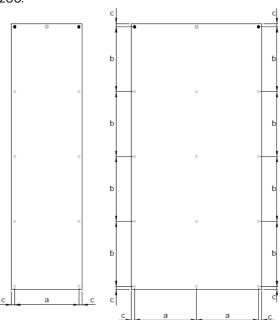
TS-200



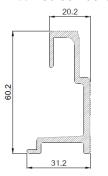
Concealed fixing with screws, clamp and guide profile on aluminium substructure.

| Maximum height between fixings | | | |
|---|-----|-----|------|
| Site plate space (mm) | 8 | 10 | 13 |
| 2 fixings in one direction (mm) | 600 | 750 | 900 |
| 3 or more fixings in one direction (mm) | 750 | 900 | 1200 |

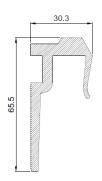
The maximum distance indicated in the table has been defined considering a maximum wind load of 600N/m2 and a deflection of L/200.



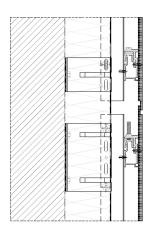
1334 Guide tracker



1333 Hanging hook



Vertical section.



Horizontal section.

